SIEMENS 3016





RAB21.1

Room Thermostats

RAB21...

For two-pipe fan coils

Room thermostat for heating or cooling
Changeover function (with external automatic aquastat)
Two-postition control
Manual three-speed fan switch
Switching voltage AC 250 V
Control output ON/OFF

Use

The RAB21 room thermostat is used in heating or cooling systems to maintain the selected room temperature.

Typical use:

- Commercial buildings
- Residential buildings
- Light industrial buildings

In conjunction with

- zone valves and thermal valves
- fans
- aquastats

Heating

Cooling

Fan speed

If the room temperature falls below the selected setpoint, the heating contact will close.

If the room temperature exeeds the selected setpoint, the cooling contact will be closed.

There are two possibilities to control the fan speed:

- a) Manually by means of the three-speed fan switch on the thermostat for continuous operation
- b) Antomatically by switching to the select fan speed via the thermostat for controlled operation. In that case - prior to commissioning - the jumper positions corresponding to the functions must be selected . There are three choices of jumper positions available on printed circuit board:

c)

SR1 Select fan speed as continuous operation

SR2 Auto & Fan is switched with the cooling valve

SR3

Ventilation

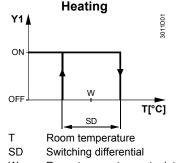
When the ventilation function is selected & (RAB21.1 only) on the front cover of the slide switch, the heating and cooling contacts are always open and the fan operates at the selected speed.

Т

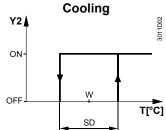
Changeover

If required, heating or cooling can be selected externally (aquastat).

Function diagrams



W Room temperature setpoint Valve output signal " Heating "



Room temperature SD Switching differential W Room temperature setpoint Y2 Valve output signal " Cooling "

Type summary

Two-pipe fan coil room thermostat for use with 3-speed fan, external (automatic) changeover

Two-pipe fan coil room thermostat for use with 3-speed fan, external (automatic) changeover and ventilation function

RAB21.1

RAB21

Equipment combinations

Type of unit	Type reference	Data sheet
Motoric on/off actuator	SFA21	4863
Thermal actuator (for radiator valve)	STA21	4893
Thermal actuator (for small valve 2,5 mm)	STP21	4878

Accessories

Description	Type refernce
Adapter plate 120 x 120 mm for 4" x 4" conduit boxes	ARG70
Adapter plate 96 x 120 mm for 2" x 4" conduit boxes	ARG70.1
Adapter plate for surface wiring 112x130 mm	ARG70.2

Key features of the RAB21... fan coil room thermostat:

- Two-position control
- · Gas-filled diaphragm

Adjustments


The required temperature can be selected by a setpoint adjuster on the front of thermostat.

The setpoint setting range can be mechanically limited by means of setpoint limiter under the cover.

Notes

Mounting, installation and commissioning

The thermostat should be located where the air temperature can be sensed as accurately as possible, without getting adversely affected by direct solar radiation or other heat or refrigeration sources. Mounting height is about 1.5 m above the floor.



The unit can be fitted to most commercially available recessed conduit boxes or directly on the wall.



AC 250 V

Only authorised personnel may open the unit to perform service.

The unit must be isolated from the mains supply before opening.

When installing the unit, fix the baseplate, first then hook on the thermostat body and make the electrical connections. Then fit the cover and secure it (also refer to separate mounting instructions).

The thermostat must be mounted on a flat wall.

The local electrical regulations must be complied with.

If there are thermostatic radiator valves in the reference room, set them to their fully open position.

Maintenance

The room thermostat is maintenance-free.

Mechanical design

The diaphragm is filled with environmentally friendly gas.

The thermostat housing is made of plastic.

Ordering

Typ (ASN)	Partnumber (SSN)	Description
RAB21	S55770-T227	Room thermostat RAB21
RAB21.1	S55770-T228	Room thermostat RAB21.1

3/6

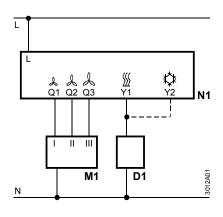
Technical data

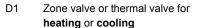
min. 0.5 mm²)
60730-1
2
2009
RoHS)
)-1 529
0502-G (RAL 9003)

Disposal



Dispose of the device as electronic waste in compliance with European directive 2002/96/EEC (WEEE) and not as municipal waste. Observe all relevant national regulations and dispose of the unit correctly. Observe all local and applicable laws.





L Switching voltage AC 250 V

N Neutral

M1 3-speed fan

N1 Room thermostat

Q1 Control output "Fan speed I", AC 250 V

Q2 Control output "Fan speed II", AC 250 V

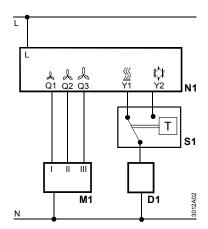
Q3 Control output "Fan speed III", AC 250 V

Y1 Control output "Valve actuator **heating**",

AC 250 V

Y2 Control output "Valve actuator **cooling**",

AC 250 V



D1 Zone valve or thermal valve for heating or cooling via Aquastat

L Switching voltage AC 250 V

N Neutral

M1 3-speed fan

N1 Room thermostat

Q1 Control output "Fan speed I", AC 250 V

Q2 Control output "Fan speed II", AC 250 V

Q3 Control output "Fan speed III", AC 250 V

Y1 Control output "Valve actuator heating",

AC 250 V

Y2 Control output "Valve actuator **cooling**",

AC 250 V

S1 Aquastat e.g. RYT182

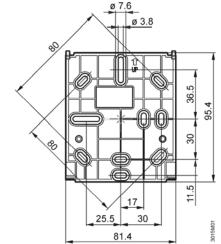
Dimensions

Room thermostat

96

35.4

Baseplate



Heating:

Because of the unavoidable self heating effects of the electrical current, any loads of more than 3 Amperes connected to the unit can influence the control behavior and temperature accuracy in a negative way.

Cooling:

Because of the unavoidable self heating effects of the electrical current, any loads of more than 1 Amperes connected to the unit can influence the control behavior and temperature accuracy in a negative way.

Room Thermostats RAB21...